# COVID-19 Emergency Response: Update

as of June 4, 2021

Corporate Services, Strategy, Risk & Accountability Committee

June 7, 2021



## Legislative Update Report Projection – July 2021

## Corporate Services, Strategy, Risk and Accountability Committee

Meeting Date – July 5, 2021

#### **Consent Agenda**

- CL-17-21- Annual report of the Integrity Commissioner
- CL-20-21- Investigation report from Burlington Ombudsman MUN-12244-1220
- CL-22-21- Investigation report from Burlington Ombudsman MUN-12408-0121

#### **Regular Agenda**

- CSSRA-XX-21- COVID-19 Verbal update
- CM-08-21- City Manager 2021/2022 Objectives
- CM-14-21- Service Re-design Temporary Delegated Authority to City Manager
- CM-XX-21- July Service Redesign Interim Modifications and Resumptions
- F-25-21- 2022 Budget Framework

## **Community Planning, Regulation and Mobility Committee**

Meeting Date – July 6, 2021

#### **Consent Agenda**

• TR-03-21- Bus Access Agreement

#### **Regular Agenda**

PL-07-21- Sustainable Building and Development Guidelines



#### Report Projection – July 2021 (continued)

## **Environment, Infrastructure and Community Services Committee**

Meeting Date – July 8, 2021

#### **Consent Agenda**

- RCC-10-21- Reunion Event
- RCC-11-21- Proposed Burlington Day Event

#### **Regular Agenda**

- ES-14-21- Municipal Consent Bylaw Update
- ES-21-21- Storm Sewer Discharge By-law Amendment
- RCC-08-21- Drop-in Rates and Fees Strategy
- RCC-09-21- 55+ Age Subsidy and Seniors Membership
- TS-XX-21- Downtown Parking Occupancy Sensors
- ES-XX-21- Asset Management Plan

Council Workshop Meeting Date – July 12, 2021



# COVID 19 Financial/Budget Update

Joan Ford,
Chief Financial Officer



#### **COVID 19 Property Tax Update**

2021 Interim Due: \$216.2M (City, Region, & Education)

Collections to May 31,2021: \$207.6M

Collection Rate: 96.0% (compared to 80% Apr 2020)

Class		Total Interim Outstanding	% of Int Levy
COM	\$35,937,677.95		
IND	\$28,180,002.43	\$577,740.98	2%
RES	\$139,425,254.79	\$6,456,764.23	5%
MULTI-RES	\$11,932,249.03	\$52,506.61	0%
FARM	\$716,276.69	\$48,140.35	7%
Total	\$216,191,460.89	\$8,611,215.43	4%

Final 2021 taxes of \$441M have been levied with due dates of June 22 and Sept 22



#### **COVID-19 Property Tax Deferral Payment Plan**

28 applications received for the monthly pre-authorized deferral payment plan representing \$531K of deferred taxes payable by the end of 2021.

Class	Total Taxes Deferred	# Applicants
COM	\$391,241.08	4
IND	\$59,220.59	1
RES	\$81,192.63	23
Total	\$531,654.30	28



#### **COVID 19 Cash Flow Update**

#### Cash Flow Projections (May 31/21)

	2021	2020
May 31st	\$63.4M*	\$55.7M
Jun 30 <sup>th</sup>	\$60.6M**	\$34.0M
Jul 31 <sup>st</sup>	\$44.7M***	\$44.2M



<sup>\*</sup> Includes receipt of 50% of Phase 3 Safe Restart - Municipal Operating Pressures funding (\$1.4M).

<sup>\*\*</sup> Includes the School Board's requisition payment of approximately \$30M and Region's requisition payment of approximately \$34M.

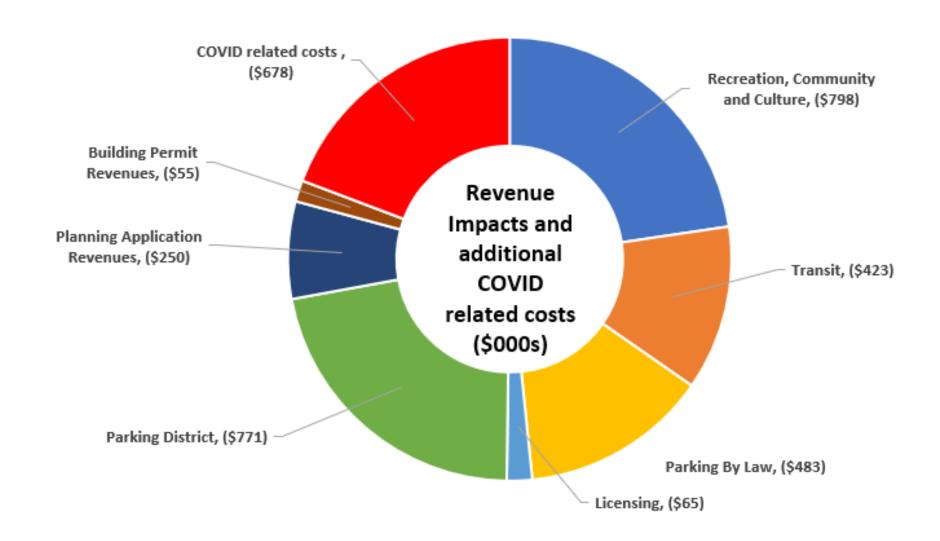
<sup>\*\*\*</sup> Includes receipt of \$1M of Phase 2 Safe Restart – Public Transit funding.

## 2021 Year End Projections for COVID-19 pandemic

Estimated Year End Net Financial Impact		
Revenue Impact ( Tax Supported )		1,768,944
Revenue Impact ( Non-Tax Supported )	\$	1,075,838
COVID Related costs	\$	678,067
Total Revenue Impacts and COVID related costs	\$	3,522,849
COVID Part time staffing savings	\$	1,062,021
Other Operational Savings	\$	1,555,765
Total City-Initiated Mitigation Measures		2,617,786
Projected Position		(905,063)
Additional Safe Restart Funding Required		905,063
Net Year End Position		-

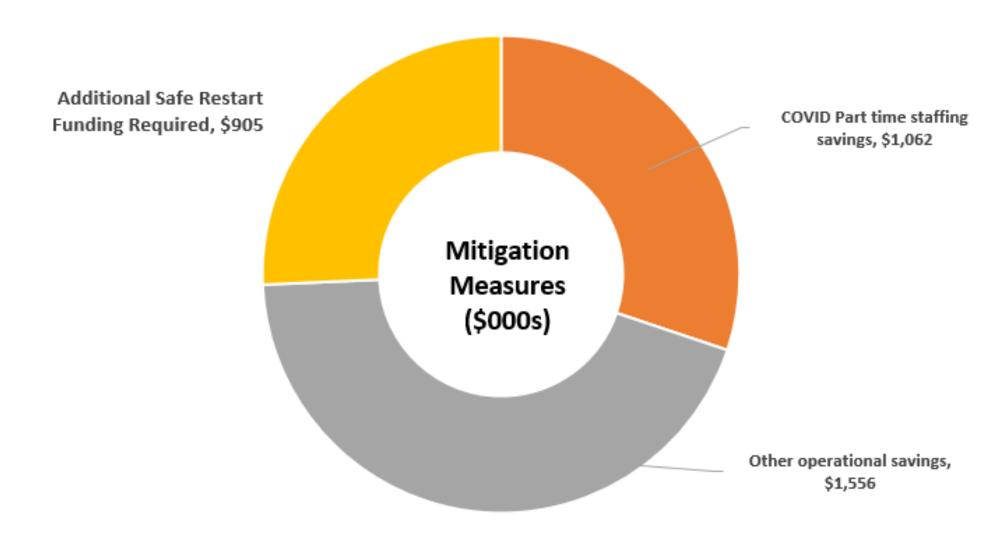


### **Revenue Losses/COVID costs**





### **Mitigation Measures**



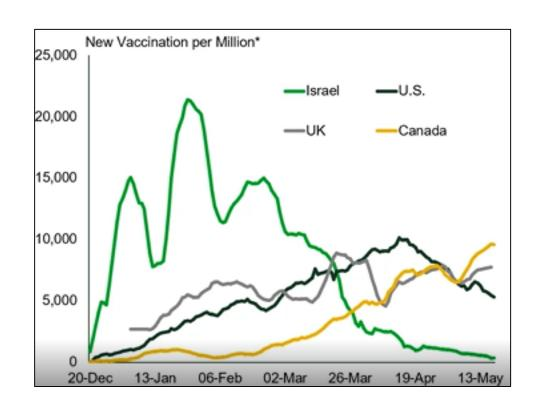


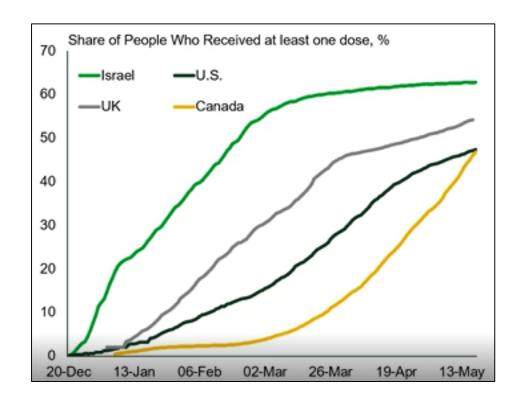
# **Economic Update Briefing**

Anita Cassidy, Executive Director, Burlington Economic Development



### **Full Reopening of Economy Highly Dependent on Vaccination**



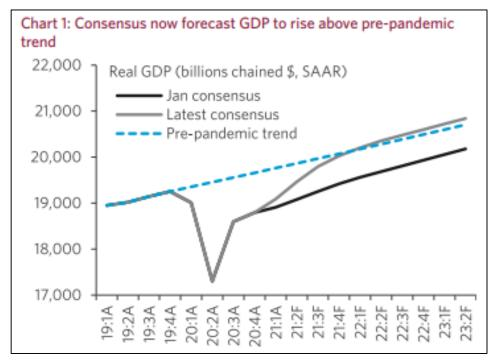


Vaccines have made a huge difference on outcomes and sustainability of reopening segments of the economy but, normal hasn't yet been tested with open borders and free movement.

Source: TD Economics, May 2021

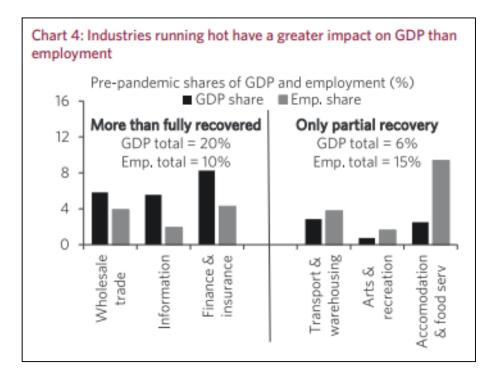


# Recovery beginning with GDP expected to reach Pre-pandemic levels in Summer



 Current consensus forecasts economic activity surpassing the level it would have reached under the pre-pandemic growth trend by the middle of the year.

Source: CIBC Economics, May 2021



- "Hot" sectors of the economy account for a larger share of GDP than they do of employment
- Shift to these sectors and away from low-productivity services is the main reason productivity rose 4% YoY in Q1 2021



#### **Rapid Testing Rollout in Burlington**



- Pick up from Team Burlington Office at
   414 Locust Street Tuesday Thursday
- Biohazardous Waste disposal in place through Burlington Fire to allow safe disposal of used kits
- Significant support from City Staff to support safe roll out of program



### **Step 1 Reopening in Burlington**


#### **COVID-19** Roadmap to Reopen – Key Highlights

Vaccination rate plus key health indicators*	1 60% Adults with one dose 2	70% Adults with one dose 20% Fully vaccinated	70-80% Adults with one dose 25% Fully vaccinated
Permitted with restrictions	Outdoors first with limited, well-managed crowding and permitting restricted retail	Open indoors with small numbers and face coverings and expand outdoors	Expand indoors where face coverings can't always be worn
	<ul> <li>Larger outdoor gothering for up to 10 people</li> <li>Outdoor dining for up to 4 people per table</li> <li>Essential retail capacity at 25%</li> <li>Non-essential retail at 15%</li> <li>Outdoor religious services, rues and ceremonies with capacity limited to permit 2 metres physical distancing</li> <li>Outdoor sports, training, and personal training for up to 10 people</li> <li>Day camps</li> <li>Campsites and campgrounds</li> <li>Ontario Parks</li> <li>Outdoor horse racing and motor speedways</li> <li>Outdoor pools, splash pads and wading pools</li> </ul>	<ul> <li>Larger outdoor gatherings for up to 25 people</li> <li>Small indoor gatherings for up to 5 people</li> <li>Outdoor dining for up to 6 people per table</li> <li>Essential retail at 50% capacity</li> <li>Non-essential retail capacity at 25%</li> <li>Personal care services where face coverings can be worn at all times</li> <li>Outdoor meeting and event spaces</li> <li>Outdoor amusement and water parks</li> <li>Outdoor boat tour operators</li> <li>Outdoor county fairs and rural exhibitions</li> <li>Outdoor sports leagues and events</li> <li>Outdoor cinemas, performing arts, live music events and attractions</li> </ul>	<ul> <li>Larger indoor and outdoor gatherings</li> <li>Indoor dining</li> <li>Essential and non-essential retail open with limited capacity</li> <li>Larger indoor religious services, rites, and ceremony gatherings</li> <li>Indoor meeting and event spaces</li> <li>Indoor sports and recreational facilities</li> <li>Indoor seated events</li> <li>Indoor attractions and cultural amenities</li> <li>Casino and bingo halls</li> <li>Other outdoor activities from Step 2 permitted to operate indoors</li> </ul>
	+21 days before next step	+21 days before next step	

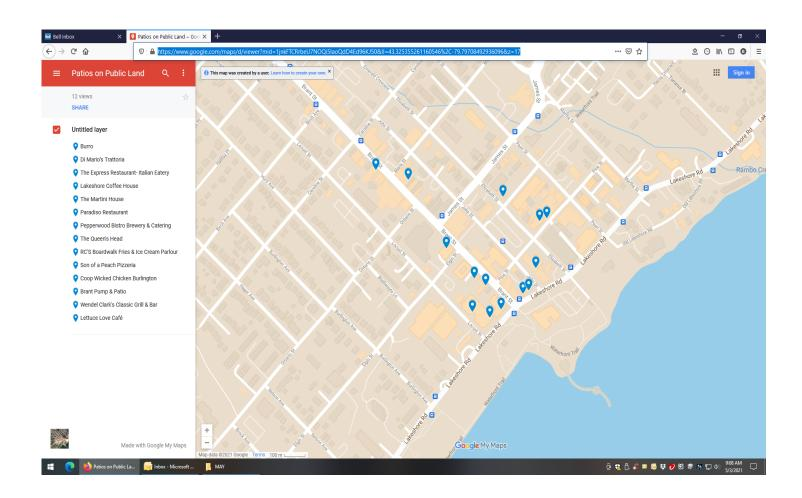
 Key health indicators include declining hospitalization, ICU, cases rate and % positivity Based on current trends in key health indicators, including the provincial vaccination rate, Ontario expects to enter Step One of the roadmap around June 14, 2021. For the full plan, visit ontario.ca/reopen



### **Supporting Patios on Public Lands**









# By-Law Enforcement Update

Kerry Davren, Manager By-Law Enforcement



# COVID ENFORCEMENT UPDATE January 1, 2021 – May 31, 2021

#### **City of Burlington**

- By-law Enforcement Requests 190% higher than normal for time period (Jan-May)
- COVID compliance rate at approximately 85%
- 4 written warnings, 23 tickets, 1 'Part 3' Summons issued

#### **Provincial Enforcement Campaign - May 2021**

- 80% compliance rate for follow up visits from previous blitz
- 47% compliance rate for May 2021 industrial/workplace blitz no tickets issued in Burlington (236/516 locations)
- Main Issues Lack of Screening, Issues with Safety Plans



# Beachway & Lowville Parking Update

Hayley Parkinson, Supervisor of Parking Services



## **Beachway Park**

May 22 <sup>nd</sup> – 24 <sup>th</sup>	May 29 <sup>th</sup> – 30 <sup>th</sup>	
<ul> <li>142 tickets issued:</li> <li>77 – park overnight (11pm-7am)</li> <li>27 – park without payment</li> <li>34 – parked in a restricted area</li> <li>4 – towed</li> </ul>	<ul> <li>57 tickets issued:</li> <li>20 – park overnight (11pm-7am)</li> <li>37 – park without payment</li> <li>0 – towed</li> </ul>	
\$10,000 revenue from fees Issued 1,165 Regional Passes		
General Questions:  - How do I pay with HONK Mobile?  - How do I obtain my free pass?  - Why paid parking?		
Park Ambassadors = Saturday – Sunday 8:00am – 8:00pm Park Experience Support Online exemption form coming soon!		



## Lowville Park – Gates & ParkPass

- Gates installed June 1<sup>st</sup> & 2<sup>nd</sup>
- Testing equipment and park pass June 3rd/4<sup>th</sup>
- Soft launch week of June 7<sup>th</sup>
- Go live June 12<sup>th</sup>







# Lowville Park







# Work from Home Update

Sheila Jones

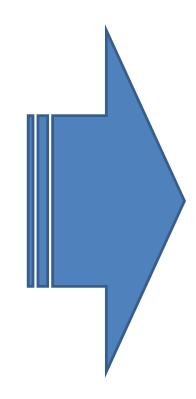
Executive Director Strategy, Risk & Accountability



#### A Matter of Choice

During the state of emergency, work from home <u>WAS NOT</u> our choice.

- Staff in office environments took to working from their homes
- City Hall/Sims Square Re-entry plan
- COVID-19 Remote Workplace
   Equipment/Services Guideline in place



Outside of a state of emergency, work from home <u>CAN BE</u> our choice.



#### The Future for Work in the City of Burlington

Senior Management's operating principles and decisions:

- The City of Burlington will be a hybrid workforce post COVID-19.
- The ability to work remotely will be contingent on the specific requirements of each job role.
- Employees eligible to work remotely for the City of Burlington must live in Ontario.



# Questions

