COVID-19 Emergency Response: Update

as of November 11, 2021

Environment, Infrastructure & Community Services Committee November 15, 2021



Legislative Update Report Projection – December 2021

Corporate Services, Strategy, Risk and Accountability	Community Planning, Regulation & Mobility
Committee	Committee
Meeting Date – December 6, 2021	Meeting Date – December 7, 2021
 Consent Agenda F-24-21 Temporary Borrowing By-Law F-41-21 - Investment Policy Update F-42-21 Quarterly Status Report September 30, 2021 F-43-21 Interim Tax Levy By-Law Regular Agenda CM-XX-21 Service Re-design Interim Modifications and Resumptions – December CM-23-21 Corporate Project Status Reports - Aug to Oct CL-35-21 Campaign Contribution Rebate Program CL-36-21 Use of Corporate Resources Policy CL-37-21 Election Sign By-law Amendment 	 Regular Agenda PL-07-21 Sustainable Building and Development Guidelines PL-47-21 MTSA Area-Specific Planning Project preferred precinct plans PL- 48-21 - Housing Strategy, Housing Needs and Opportunities Report TS-12-21 Beachway and Lowville Parking Update Report. PL-56-21 Submission on Region of Halton ROPR - Phase 3



Report Projection – December 2021 (continued)

Audit Committee Meeting Date – December 8, 2021	Environment, Infrastructure and Community Services Committee Meeting Date – December 9, 2021	
Consent Agenda	Consent Agenda	
F-39-21 - Quarterly Financial Highlights	ES-51-21- Assumption of Orchard Creek Subdivision	
	CM-27-21 Delegation on City of Hamilton Commonwealth Games Bid 2030	
Regular Agenda	Regular Agenda	
F-40-21 - External Audit Plan	COVID-19 Verbal Update	
 CA-02-21 Summary of In-Progress Management Action Plans 	RCC-13-21 Municipal Alcohol Policy Update	
CA-03-21 Internal Audit Charter update	Special Community Planning, Regulation and Mobility	
• CA-04-21 Office of the City Auditor - Workplan update	Committee	
 CA-05-21 Audit Committee Terms of Reference update 	Meeting Date – December 13, 2021	
CA-03-21 Addit Committee Terms of Reference apdate		
	Regular Agenda	
	TS-16-21- Integrated Mobility Plan-Presentation of the Preferred Network Solution	



COVID 19 Financial Update

Ann Marie Coulson Manager, Financial Planning & Taxation



COVID 19 Property Tax Update

Final Billing Due:\$223.3M (City, Region, & Education)Collections to Nov 5, 2021:\$216.2MCollection Rate:96.80% (Nov 2020 89.0%)

Class	Final Levy	Total Final Outstanding	% of Final Levy
СОМ	\$37,544,689	\$1,109,957	3%
IND	\$26,314,295	\$367 <i>,</i> 246	1%
RES	\$146,313,601	\$5,562,436	4%
MULTI-RES	\$12,407,513	\$65,327	1%
FARM	\$736 <i>,</i> 586	\$41,862	6%
TOTAL	\$223,316,685	\$7,146,828	3%



COVID 19 Cash Flow Update

Cash Flow Projections (Nov 8/21)

	2021	2020
Oct 31 st	\$70.2M	\$78.9M
Nov 30 th	\$64.4M	\$73.6M
Dec 31 ^{st*}	\$10.0M	\$45.8M

*Includes the School Board's requisition payments of approximately \$30M.

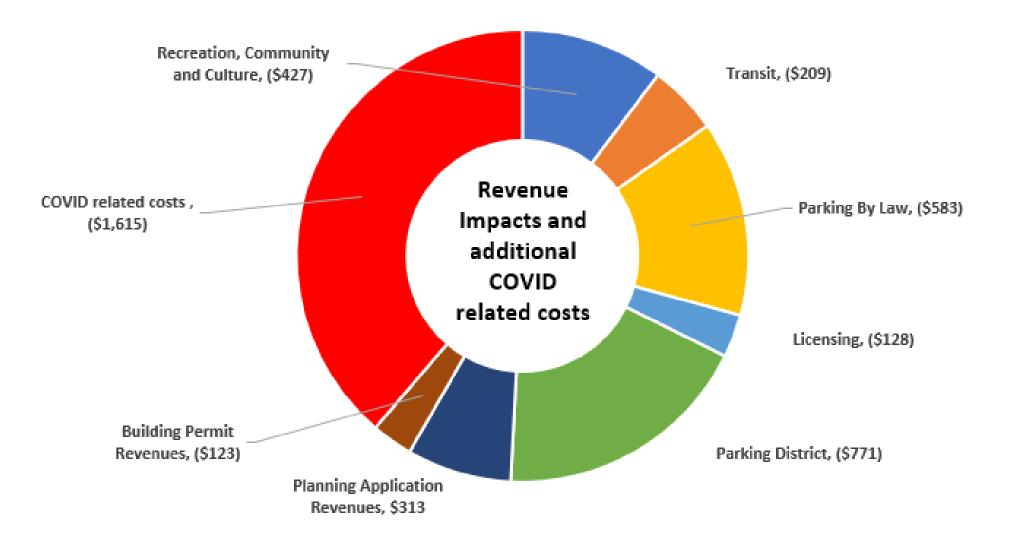


2021 Year End Projections for COVID-19 pandemic

Estimated Year End Net Financial Impact		
Revenue Impact (Tax Supported)	\$	1,296,997
Revenue Impact (Non-Tax Supported)*	\$	580,686
COVID Related costs	\$	1 <mark>,</mark> 614,841
Total Revenue Impacts and COVID related costs	\$	3,492,525
COVID Part time staffing savings	\$	1,737,387
Other Operational Savings	\$	32,072
Total City-Initiated Mitigation Measures	\$	1,769,459
Projected Position	\$	(1,723,066)
Additional Safe Restart Funding Required		1,142,380
Draws from Non-Tax Supported Reserve Funds		580,686
Net Year End Position	\$	-
* Impact from Non Tax supported Revenues is supported by City's Reserve Funds		

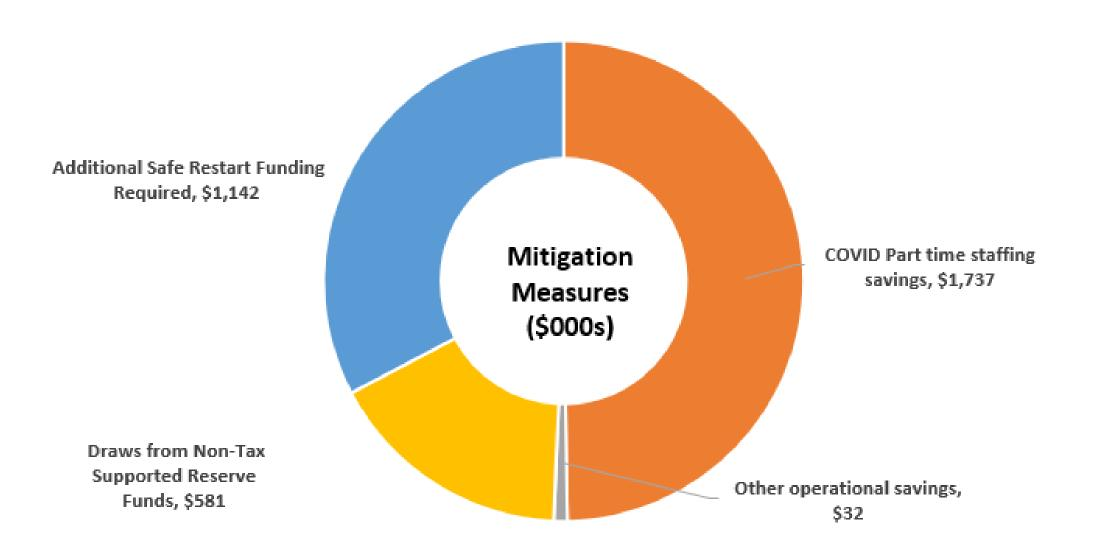


Revenue Losses/COVID costs





Mitigation Measures





Use of Safe Restart Funding

	Funding used	Balance
Total Safe Restart Funding Received		\$19.79
2020 Year-end	\$6.90	
2021 Budget	\$6.70	
2021 repurpose back Infrastructure levy	\$2.18	
2021 one-time Tax Rate Stabilization RF	\$0.45	
2021 Year-end projection	\$1.14	
Total	\$17.37	\$2.42

* Value in millions



Economic Update Briefing

Anita Cassidy, Executive Director Burlington Economic Development



Toronto Board of Trade Recovery Tracker

Employment and Unemployment Rate

Three-month moving average, seasonally adjusted. Innovation Corridor. Jan 2019 – October 2021.

4,800,000 16% Pre-pandemic growth trajectory (Jan 2018 - Feb 2020 14% -156,000 jobs 4,600,000 12% 4,400,000 10% 4,200,000 8% +2.5 percentage points 6% 4,000,000 4% 3,800,000 2% 3,600,000 0% Jan-19 Feb-19 Mar-19 Mar-19 Jun-19 Jun-19 Jul-20 Sep-19 Sep-19 Jun-20 Jun-20 Jun-20 Jun-20 Jun-20 Jun-20 Jun-21 Jun-20 Ju

Employment (left)

Employment in the Innovation Corridor recovered to prepandemic levels in October 2021

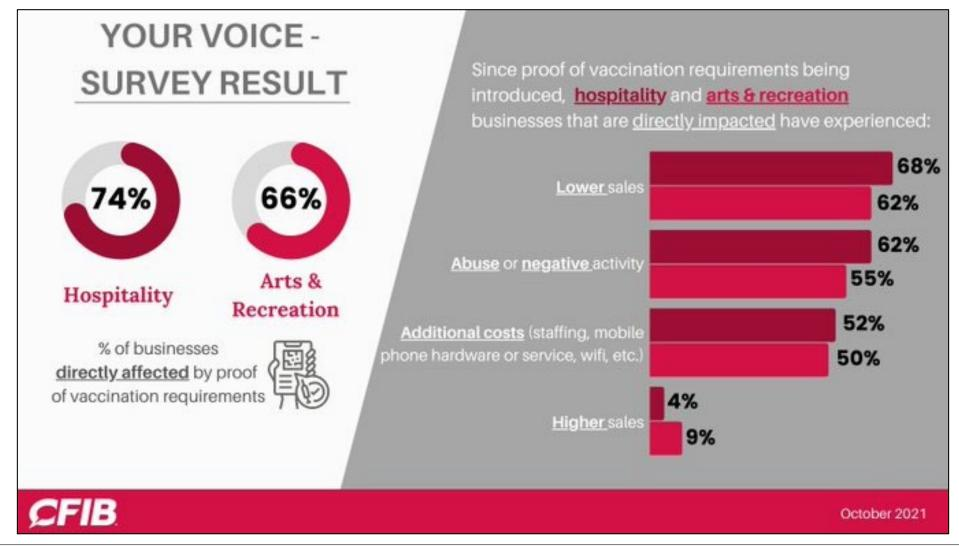
19 months after the start of the pandemic.

Source: <u>https://supportbusiness.bot.com/ready-toronto/recovery-tracker-charts/</u>, Nov 10 2021

Unemployment Rate (right)



CFIB: Vaccine Passport Impacts Survey





Impacts of New Minimum Wage

- Effective January 1, 2022
 - Minimum Wage \$14.35 to \$15.00 hourly
 - Liquor Server Wage \$12.45 to \$15.00 hourly
- Significant impacts to hospitality industry from Server Wage increase
 - Doesn't take into account tips and will result in hard costs for the business
 - Knock on effect on other workers in the business e.g. busboy, dishwashers, etc.



COVID-19 Supports – Main Street Business



- My Main Street New Funding Approved
 - Team Burlington Joint Program led by EcDev
 - 4 Main Street Ambassadors Approved for 2022
 - Customized market research, data analysis and non-repayable contributions of up to \$10K for local businesses
 - Up to \$400,000 in grants directly to business in addition to support costs



Recreation, Community and Culture

Chris Glenn Director



Enhanced Vaccine Certificate (EVC) Program

October 9:

- 100% capacity for spectators
- Includes return of spectator seating (e.g. bleachers) as well as select lobby and general seating areas
- Exceptions for washroom and other temporary use of facilities extended to include drop off/pickup, less than 15-minute stay.

October 15-22:

- Enhanced Vaccine Certificate including QR code made available to residents to download,
- Security and COB staff are validating vaccine records using city issued mobile devices and Verify Ontario app at 17 locations.
- This new process is not necessarily a time saver as still requires to show ID, COB screening. However, customers and user groups are used to the process and therefore line ups have been manageable.
- Renter groups managing own validation in some instances when they have exclusive access to facility (school gym, specialty times/locations)



Halton Regional Medical Officer of Health Letter

October 19:

- Specifications around maintaining Physical distancing.
- Introduction of mandatory proof of vaccination or medical exemption for teaching and instructing staff.
 - This will impact our operations (e.g. fitness instructors, lifeguards, for example) and will be a challenge with an already thin staff complement. This will impact business continuity and may lead to service reductions.
- 12 yrs. + mandatory vaccination (removing the previous youth sport exemption):
 - Begins November 26
 - Impacts: school use of City facilities, youth sport rentals in City facilities, swim lessons, aquatic leadership programs
 - Coaches and officials
 - On November 2, an amendment to this letter was issued to allow reasonable time to receive vaccination. A grace period of 12 weeks beyond 12th birthday was introduced where no proof of vaccination required, only requirement to show ID.



Provincial Lifting of Capacity Restrictions

- Most recent provincial announcement: lifting of all capacity restrictions in settings where proof of vaccination is required.
- Due to the physical distancing regulation, the city is adopting a 1 person per 2m² capacity for indoor recreation spaces.
- Overall, capacities are increasing closer to "normal"
- For small spaces such as changerooms; "new capacities" are still restricted.
- For meeting rooms: "new capacities" are based on setup tables/chairs



Road to Re-opening Ontario

- Excitement and apprehension around the framework and timelines. Staff and customers are eager to return to "normal".
- We are planning on maintaining proof of vaccination verification until January 17, 2022 or otherwise stated by province
- Staff will continue to monitor and adjust protocols as we enter 2022 (e.g. proof of vaccination, masking, active screening)
- Our plan includes:
 - Increasing some program capacities
 - Maintaining pre-registration for drop-in programs like swimming and skating
 - Opening earlier sale time to allow flexibility and access starting Winter 2021/22.



User Group Update

Cancellations due to Provincial Vaccination Requirements

- 14 hours per week turned back from minor sport
- Related to their inability to recruit volunteers due to vaccination requirements

Active Screening

- User groups will continue to actively screen their athletes and participants
- With increased capacities, they are unable to actively screen or verify proof of vaccination for spectators



Customer Feedback

• What we are hearing from customers regarding EVC

- Enhanced certificate with QR code digital or paper, not a time saver, still must show ID, COB e-screening
- Many choosing to stay with original receipt, not adopting QR code version
- Challenging for participants and parents who visit different municipalities, and mixture of private/city operated facilities (e.g. hockey teams) as different implementation/interpretation and different entry procedure specifics.

• Buying behavior of customers

- We continue to experience a gradual increase to registration numbers
- Although we have been offering consistent customer service via email and phone throughout the pandemic, we are seeing a slow uptake of in-person service as well.
- Staff will work over the next 6 to 12 months to strike the right balance between on-line and in-person service.

Over these past eighteen months + all of you have done a great job with the constant restrictions, requirements order by the Province of Ontario THANK YOU SO MUCH...By the way, though I have attended classes in person at Tansley Woods, I do love the virtual classes...hope they continue! From Simone G received Oct 25, 2021



Service Re-design

Sheila Jones, Executive Director Strategy, Risk & Accountability



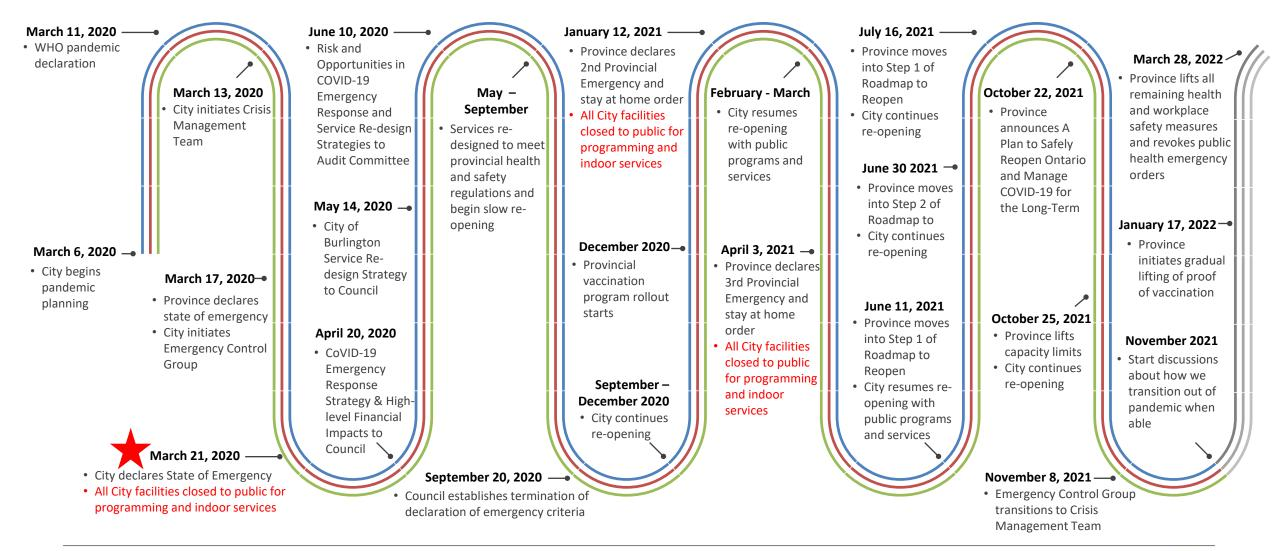
Endorsement of Council of <u>service modifications</u> decisions made by staff

- Halton Court Services Resumption of Normal Service Hours
 - Effective November 12, 2021, Halton Court Services (HCS) has resumed normal customer service levels
 - 8:30 a.m. 4:30 p.m. Monday Friday (excluding statutory holidays)
 - The costs associated with the return to regular hours are accounted for in Halton Court Services' 2021 Budget



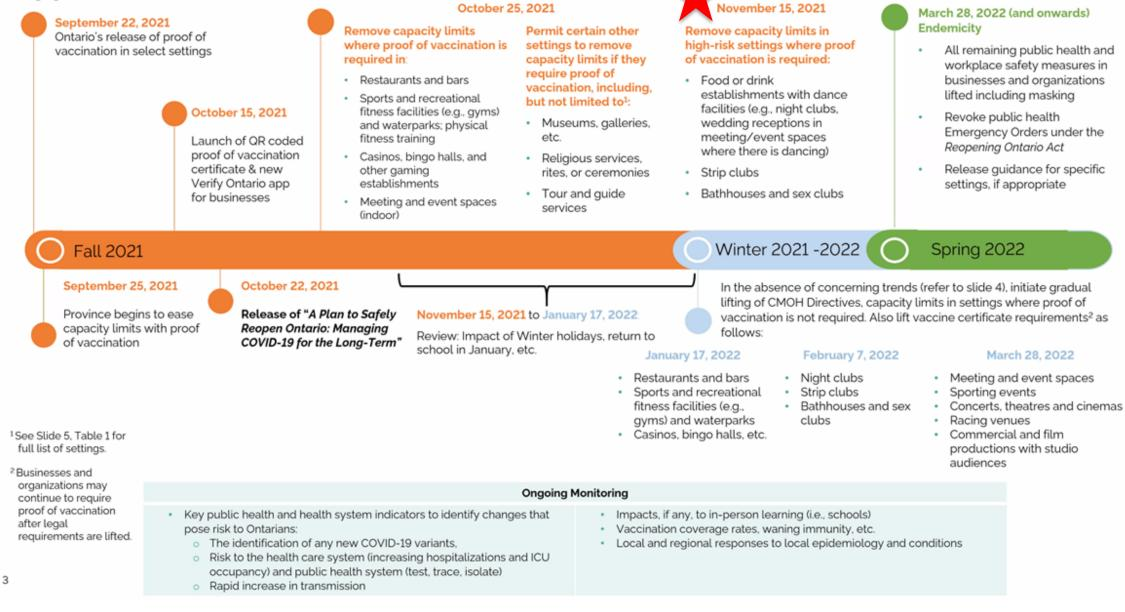
Our COVID Journey

Our Emergency Response Goal Continue to protect the health and safety of our community and staff and do our part to limit the spread of COVID-19.





*Approach and Timeline





Questions

