2021 Engagement Update

May 4, 2022

Corporate Services, Strategy, Risk & Accountability Committee



2021 Community Survey Engagement Results

Statement	2015	2019	2021
Residents have enough opportunities to provide input into decision-making about city projects and services	65%	77%	79%
I would like to provide input to the City for the purpose of influencing decision-making about city projects and services	63%	76%	80%
The City does a good job of engaging residents in decision-making about city projects and services.	54%	71%	75%
The City would welcome my opinion when making decisions about city projects and services that impact me	57%	71%	75%
The City uses input from residents in decision- making about city projects and services	50%	70%	71%
The City's decision-making about projects and services is reflective of the voice of the majority of residents	46%	63%	65%



Get Involved Burlington - Engagement Platform Statistics

Highlights



Get Involved Calendar	89 events
Get Involved Newsletter	40 newsletters
Public Town Halls	3 meetings – almost 5,000 participants 40 questions answered
Staff Town Halls	4 meetings – just over 1,600 staff participated



Get Involved Burlington

Get Involved Burlington

Welcome to the City of Burlington's online engagement portal.

This is the page to find projects and initiatives that require public input. Check back often as we add new projects.



Electric Mobility Strategy



Waterfront Hotel Planning Study





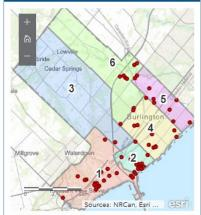


2022 Burlington Election



Your trusted source for 2022 Burlington municipal election information. Visit myvoteburlington.ca

Current Development Applications



View larger map | Current Development Projects

Hot Topics



2021 Overview





Innovation


Meet Chris and Ashley

Chris and Ashley are busy planning for the future. Having met at the University of Toronto, both started their careers in Toronto while living with a roommate in a small apartment at the edge of the city. The couple quickly grew tired of both their living arrangements and the lack of affordable housing alternatives, so three years ago, they moved to Downtown Burlington where they've lived ever since.



Today, Ashley is a software developer for a Canadian start-up while Chris is a financial analyst at a major banking institution. Ashley's office is located in Burlington. She alternates between commuting to her office and working from home. Meanwhile, Chris uses the GO Train every day to commute to his job in Downtown Toronto. Chris and Ashley own a car but they only use it for longer trips on the weekends – true urbanites at heart, they love taking transit, cycling and walking wherever they can, even when travelling to work.

Please review the engagement charter and tell us what you think!





Virtual Engagement



What's Next in 2022?

Volunteer program launch





What's Next in 2022?

- Food for Feedback
- Resident Roster
- Resume in-person engagement
- Continue to offer virtual/online/hybrid meetings, workshops, open houses etc. post pandemic
- Working to get more people engaged in the upcoming municipal election

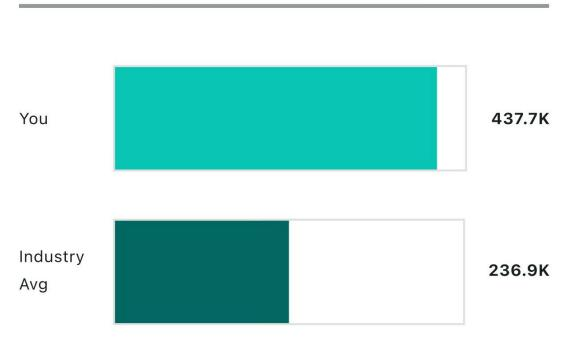
Social Media Analytics

Our Audience

YEAR	Audience	
2016	20,861	
2017	27,278	
2018	31,509	
2019	40,775	
2020	55,750	
2021	60,671	

How We Stack Up

Total Engagements in 2021





Burlington.ca and Media Analytics

2021 Burlington Website Traffic - burlington.ca Audience Overview Report

2021 Highlights

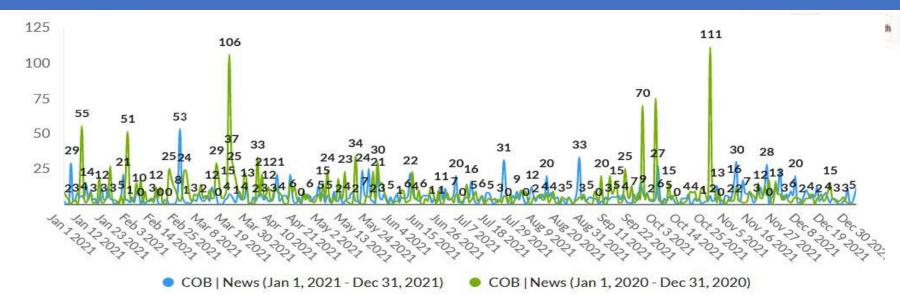
- 1 million+ Users
- Over 6 million Pageviews

2020 vs. 2021

- 0.98% increase in new users
- 13.15% increase in pageviews

Additional Notes

- Average of 5k users a day
- 55% of visits are from mobile



Top 3:

Feb. 25 (53)	2021 budget approved; transit funding from ON government
Aug. 31 (33)	Public meeting for Nelson Quarry; Renaming of Ryerson Park
July 29 (31)	Input on Construction Management guide; Better parking data with puck technology

Thank you for your time



Thank you for your continued support of the Burlington Community Engagement Charter

